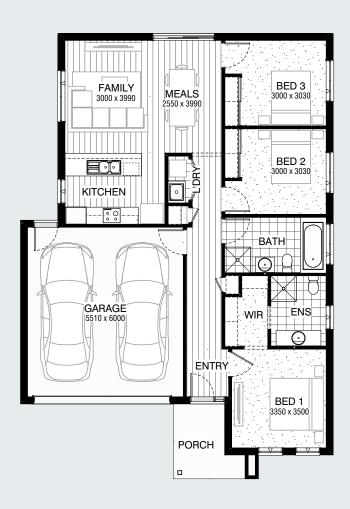
IDEAL LOT WIDTH

12.5m

IDEAL LOT LENGTH





Facades Available:

Avenue, Bayview, Boulevard, Parkway (illustrated) and Strand

House Dimensions

Total Width 11,030mm
Total Length 15,710mm

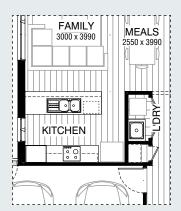
Design Dimensions

Residence	106.2m ²	11.4sq	
Garage	36.2m ²	3.9sq	
Porch	5.8m ²	0.6sq	
Total	148.2m ²	16.0sq	

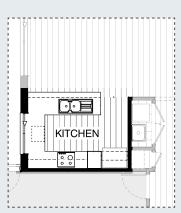


FLOORPLAN OPTIONS

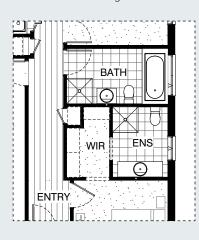
Master Kitchen Design



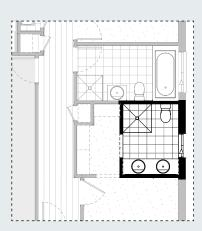
KITCHEN OPTION



Master Ensuite Design



ENSUITE OPTION



EN01

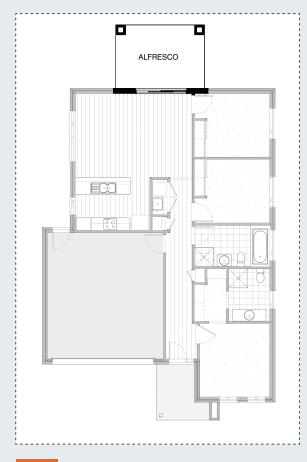
LAUNDRY OPTIONS



FLOORPLAN OPTIONS



EXTERNAL OPTION



GARAGE OPTION



EX01



OPTION DESCRIPTIONS

KITCHEN OPTIONS

Kitchen Option 01

Provide U-shaped Kitchen option, including:

1No. 900mm retractable rangehood,

1No. 600mm under bench oven and cooktop,

1No. 450mm drawer unit,

1No. dishwasher provision,

1No. microwave provision with pot drawer,

1No. 900mm corner base cupboard with bi-fold doors,

1No. 800mm blind base cupboard with 350mm door,

1No. 800mm base cupboard,

1No. 300mm base cupboard,

2No. 150mm base cupboards,

1No. 450mm overhead cupboard,

1No. 300mm overhead cupboard,

1No. 400mm open shelf overhead cupboard,

1No. open shelf over Ref. space,

1No. 450mm laminated pantry unit.

Provide additional 32mm laminate benchtop and tiled

splashback to suit.

Provide 1200mm x 1450mm aluminium fixed window with no bottom reveal to benchtop behind sink in lieu of standard.

ENSUITE OPTIONS

Ensuite Option 01

Provide Ensuite upgrade option including:

1No. 1782mm vanity with single basin, including 1 row tiling beneath mirror to suit wall-to-wall benchtop in lieu of standard, 1000mm x 1000mm tiled

LAUNDRY OPTIONS

Laundry Option 01

Provide Laundry upgrade with laminate base and overhead cupboards and inset trough, including:

1No. 700mm base cupboard,

1No. 700mm overhead cupboard,

32mm laminate benchtop and tiled splashback to suit.

EXTERNAL OPTIONS

External Option 01

Provide Alfresco to the rear of the home, including 2No. 470mm x 470mm brick piers, structural concrete slab and extended tiled roof over. Increases length of the home by 3000mm. Increases area of the home by 12.60m²

GARAGE OPTIONS

Garage Option 01

Provide extension to Garage to create additional Storage area including additional 2057mm x 850mm aluminium awning feature window. Increases width of the home by 1680mm. Increases area of the home by 9.07m².

