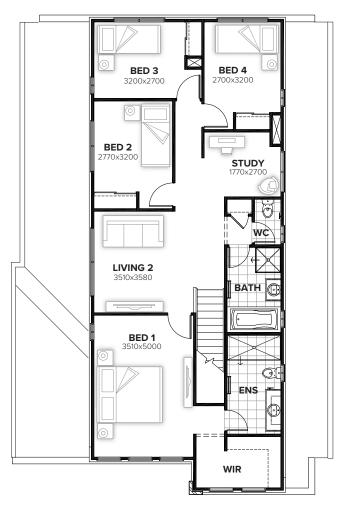


GROUND FLOOR



FIRST FLOOR

Facades available:		Residence	257.2m ²	27.7sq
Cambridge, Coventry, Halifax, Yorke Northampton, Oxford, Westminster		Garage	37.4m ²	4.0sq
		Porch	3.1m ²	0.3sq
Overall home width	10.97 m	Alfresco	12.9m ²	1.4sq
Overall home length	16.91m	Total	310.6m ²	33.4sq
	Cambridge, Coventry, H Northampton, Oxford, W Overall home width	Cambridge, Coventry, Halifax, Yorke Northampton, Oxford, Westminster Overall home width 10.97m	Cambridge, Coventry, Halifax, YorkeGarageNorthampton, Oxford, WestminsterPorchOverall home width10.97m	Cambridge, Coventry, Halifax, YorkeGarage37.4m²Northampton, Oxford, WestminsterPorch3.1m²Overall home width10.97mAlfresco12.9m²

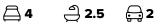
Listed details based on Coventry facade floorplan (illustrated)

*Copyright conditions. All photos and illustrations are representative only. Floor plans and specifications may be varied by Burbank without notice, the dimensions are diagrammatic only and a Building Contract with final drawings will display correct dimensions and detail. All designs are the property of Burbank and must not be used, reproduced, copied or varied, wholly or in part without written permission from an authorised Burbank representative. Copyright Burbank Australia (SA) Pty Ltd. ABN 96 165 533 406. BLD 266709.

Call 13 BURBANK Visit burbank.com.au







OPTION LD1

OPTION EP1

Provide Laundry upgrade with laminated insert trough, 1no. 900mm base cupboards and 900mm overhead cupboard with additional tiled splash back and bench top to suit.

Provide Alfresco option with 2no. brick piers and earth floor to Alfresco. Increases area by 17.28m².

Increases length by 3450mm.

۵

ALFRESCO 3450x5010

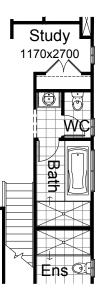


Living 1

====

OPTION IP2

Provide upgraded Bath Reduce Study by 600mm and provide Linen Swap Bath and Study windows



OPTION G1

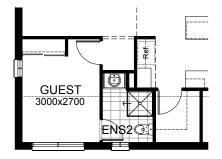
Provide extension to Garage to create additional Storage area. Increases area by 4.58m². Increases width by 850mm.



OPTION IP1

Provide Guest in lieu of Rumpus. Provide 1818 ASW to Guest in lieu of 1824 ASW with structural built robe, sliding door & shelf with hanging rail.

Provide 1806 ASW to ENS2 with WC, 792mm vanity & 900x900mm tiled shower base. WIP reduced to suit.



OPTION G2

Provide extension to Garage to create Workshop area including additional window to suit. Increases width by 2400mm. Increases area by 13.51m².



*Copyright conditions. All photos and illustrations are representative only. Floor plans and specifications may be varied by Burbank without copying to other the dimensions are incored and matching and a Building Contract with final drawings will display correct dimensions and detail. All designs are the property of Burbank and must not be used, reproduced, copied or varied, wholly or in part without written permission from an authorised Burbank representative. Copyright Burbank Australia (SA) Pty Ltd. ABN 96 165 533 406. BLD 266709.

Call 13 BURBANK Visit burbank.com.au