

TUSMORE







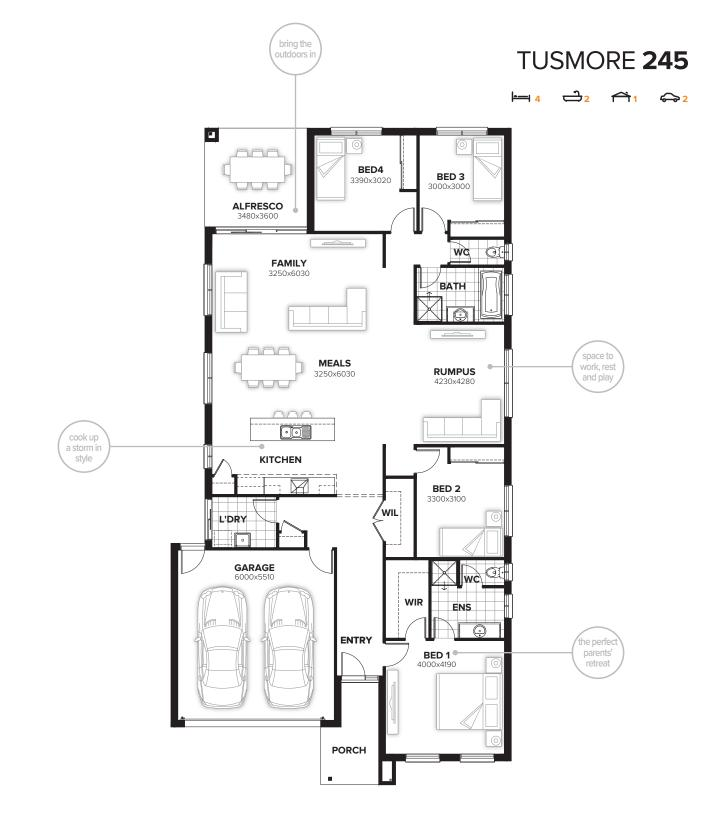








All façade images are artist's impressions only. These images may contain internal or external upgrade items such as feature renders and timber look garage doors. Images contain items not supplied by Burbank, which include furniture, landscaping, fencing and external lighting. See your New Home Consultant for full specifications.



Want to put a personal touch on your home? Speak to your New Home Consultant about the exciting range of ready-to-go design options for this floorplan. Popular design options include:

	min lot width	14.0m	alfresco	12.52sqm	1.35sq
 Storage to garage option 	min lot depth	32.0m	porch	6.48sqm	0.70sq
Gas fireplace to family room	home width	11.99m	garage	36.48sqm	3.93sq
Gym in lieu of bed 4	home length	23.15m	total	245.54sqm	26.43sq
	Gas fireplace to family room	Storage to garage option Gas fireplace to family room home width	Storage to garage option Min lot depth 32.0m Gas fireplace to family room home width 11.99m	• Storage to garage optionmin lot depth32.0m• Gas fireplace to family roomhome width11.99m	• Storage to garage optionmin lot depth32.0mporch6.48sqm• Gas fireplace to family roomhome width11.99mgarage36.48sqm

Listed details based on Sheffield façade floorplan (illustrated)

Call 13 BURBANK Visit burbank.com.au



residence

190.06sqm

20.46sa

TUSMORE **245**

OPTION K1

Provide Kitchen upgrade including 2no. 600mm overhead cupboards, 2no. 800mm base cupboards, 900mm upright cooker with 900mm canopy range hood above. Island benchtop fittings unchanged. Opened shelf ILO Overhead cupboard to ref space

OPTION K2

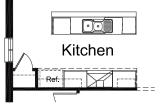
Provide Kitchen upgrade by providing 1no. 800mm base cupboard to island bench in lieu of 1no. 800mm & 1no. 400mm base cupboards. Provide 900mm upright cooker and range hood and provide 2no. 1200x610 aluminium fixed windows to either side of cooker in lieu of 1no. 2060x1810 aluminium sliding window. Provide floor to bulkhead wine rack adjoining Refrigerator space. Relocate site built plaster lined stud walls with 1no. 620mm door and extend Pantry by 50mm. Provide 2no. 800mm and 1no. 450mm overhead cupboards, 3no. 800mm base cupboards and 1no. 1050mm blind carcass with 600mm cupboard door and additional bench top and tiled splash back to suit.

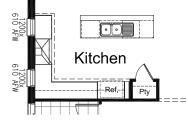
OPTION K3

Provide Kitchen redesign by providing U-Shaped Kitchen in lieu of standard island bench. Relocate site built plaster lined stud walls with 1no. 620mm door and extend Pantry by 50mm. Provide 1no. 300mm and 1no. 700mm overhead cupboards, 1no. 450mm base cupboard to side of upright oven, 2no. 900mm base cupboards, 1no. 900mm blind carcass with 450mm laminated door and 1no. 1050mm blind carcass with 600mm laminated door. Relocate MW space, dishwasher space and 450mm drawers with 1200x1810 aluminium sliding window in lieu of 2057x850 sliding window, tiled splash back and bench top to suit. Opened shelf ILO Overhead cupboard to ref space

OPTION ENS1

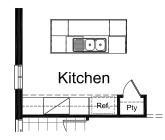
Provide Ensuite upgrade with 900mm x 1220mm tiled shower base in lieu of standard 900mm x 900mm polymarble shower base and relocate Ensuite window 120 to rear & remove WC/ Ensuite wall, door and 10-06 window to Ensuite WC.





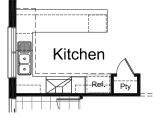
OPTION K4

Provide Kitchen upgrade with additional 1200mm deep island bench with 2no. 600mm base cupboards facing Family room, 1no. laminated MW provision, 1no. 900mm base cupboard, 1no. laminated DW provision & 1no. 450mm drawers. Relocate site built plaster lined stud walls with 1no. 620mm door and extend Pantry by 50mm. Provide 2no. 700mm base cupboards, 1no. 900mm upright oven with retractable range hood over, 2no. 700mm overhead cupboards and additional tiled splash back and bench top to suit.

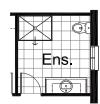


OPTION ENS2

Provide Ensuite upgrade with additional bath and tiled hob, 1no. 1027mm x 1450mm aluminium sliding window in lieu of standard, 1no. 720mm sliding door to Ensuite in lieu of standard and delete site built plaster lined walls to WC and relocate shower, vanity unit and toilet to suit.









Call 13 BURBANK Visit burbank.com.au

OPTION ENS3

Provide Ensuite upgrade with additional 1no. 900mm x 1200mm shower base in lieu of standard, 2no. 782mm wide vanity units in lieu of 1no. 1482mm wide vanity unit, 1no. 800mm wide opening with bulkhead over in lieu of 1no 720mm hinged door and relocate WC and 1027mm x 610mm aluminium sliding window to suit and delete 1no. 1800mm x 850mm aluminium sliding window.

--- Ens

OPTION LD1

Provide Laundry upgrade with laminated cabinet with insert trough, 800mm base cupboard, 450mm Base cupboard, 800mm overhead cupboard, 450mm overhead cupboard and tiled splashback to suit I.L.O standard

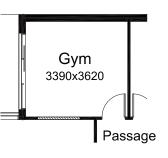
OPTION LD2

Provide Laundry upgrade by deleting standard broom cupboard and extend Laundry with by 990mm. Provide additional 2no. 800mm base cupboards, 1no. 400mm base cupboard, 1no. 400mm tall broom cupboard, 1no. 400mm overhead cupboard, 1no. 800mm open shelf with 1no. hanging rail and 1no. 800mm overhead cupboard with additional tiled splash back and bench top to suit.

OPTION IP2

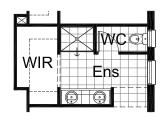
Provide Gym option in lieu of Bed 4 by deleting site built plaster lined robe with vinyl sliders and 1no. 1200mm x 1810mm aluminium sliding window and provide additional 1no. 2110mm x 2690mm aluminium sliding door and 1200mm(h) x 1500mm(w) wall cut-out 1200mm from floor level.





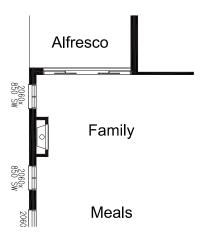
OPTION ENS4

Provide Ensuite upgrade with 1no. 900mm x 1200mm tiled shower base in lieu of standard, Double basins to vanity. Deleted 2No. 720mm doors to WIR and Ensuite and provide reconfigured bulkhead openings. Provide larger WIR to suit with narrower Entry passage.



OPTION IP1

Provide Jetmaster SL-350 gas fireplace, 400mm off floor level in a 1400mm x 420mm boxed out plaster wall with a 4 sided black fascia to Family room side wall. Provide 2No. 2060x850 windows in lieu of standard 2060x2410 window Relocate 2060x1810 window 240mm towards Kitchen





Call 13 BURBANK Visit burbank.com.au

TUSMORE 245

OPTION G1

Provide extension to Garage to create additional Storage area. Increases area by 4.58m². Increases width by 850mm.



OPTION G2

Provide extension to Garage to create additional Storage area. Increases area by 13.51m². Increases width by 2400mm.





Call 13 BURBANK Visit burbank.com.au