

Facades available:

Overall home length	15.83m	Total	177.2m ²	19.1sq
Overall home width	12.59m	Porch	4.1m ²	0.4sq
Cooper, Nepean		Garage	36.3m ²	3.9sq
Lachlan, Barrington, Flinders		Residence	136.8m ²	14.7sq

Listed details based on Lachlan facade floorplan (illustrated)

*Copyright conditions. All photos and illustrations are representative only. Floor plans and specifications may be varied by Burbank without notice, the dimensions are diagrammatic only and a Building Contract with final drawings will display correct dimensions and detail. All designs are the property of Burbank and must not be used, reproduced, copied or varied, wholly or in part without written permission from an authorised Burbank representative. Copyright Burbank Australia (NSW) Pty Ltd. ABN 88 610 822 770. NSW BL 295627C ACT BL 2016566.

Call 13 BURBANK Visit burbank.com.au

FLOORPLAN OPTIONS

We personalise our floorplans. Talk to us about our huge range of ready-to-go design options.



BAKER **177**

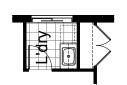
OPTION K1

Provide Kitchen Option with 632mm wide Microwave space and drawer under in lieu of 600mm wide single door base cupboard.

OPTION LD1

Provide Laundry Option with s.s. inset trough in 800mm wide base cupboard, 800mm wide overhead cupboard and additional tiled splashback and benchtop to suit.



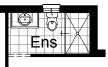


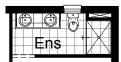
OPTION ENS1

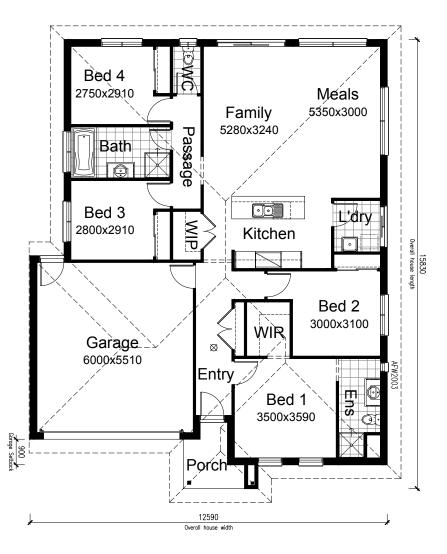
Provide Ensuite Option with 1450mm x 900mm tiled shower in lieu of 900mm x 900mm tiled shower and framed void

OPTION ENS2

Provide Ensuite option by increasing ensuite by 600mm and adjusting brickwork / roof design to suit. Provide 1no. 900mm x 1200mm tiled shower base in lieu of standard, 1no. 1582mm wide vanity unit with 2no. basins. Increase area by 0.32m2.

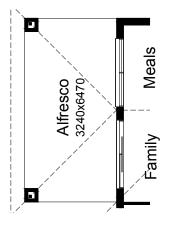






OPTION EP2 Provide Alfres

Provide Alfresco to rear of Family/ Meals with tiled hip roof, structural concrete floor, light point and 2no. 470mm x 470mm brick piers. Increase length by 3240mm.



OPTION EP1

Relocate Garage 300mm towards rear and reduce widths of Bed 3 and 4 by 150mm. Provide 620mm nib wall to end of Kitchen bench to suit Entry bulkhead. Increase Ensuite by 600mm and provide AFW2003 aluminium fixed window in lieu of ASW1006 aluminium sliding window to simplify roof design.

Reduces overall house size by 0.32m2. (This Option will allow 3.9m Garage setback from front boundary)

*Copyright conditions. All photos and illustrations are representative only. Floor plans and specifications may be varied by Burbank without notice, the dimensions are diagrammatic only and a Building Contract with final drawings will display correct dimensions and detail. All designs are the property of Burbank and must not be used, reproduced, copied or vanied, wholly or in part without written permission from an authorised Burbank representative. Copyright Burbank Australia (NSW) Pty Ltd. ABN 88 610 822 770. NSW BL 295627C ACT BL 2016566.

Call 13 BURBANK Visit burbank.com.au