

FLOORPLAN OPTIONS

We personalise our floorplans. Talk to us about our huge range of ready-to-go design options.

Facade	s availat	oie:
Darrino	Mackay	Cara

Barrine, Mackay, Corella	
Overall home width	8.75m
Overall home length	17.87m

Total	217.1m ²	23.4sq
Porch	4.5m ²	0.5sq
Garage	37.2m ²	4sq
Residence	175.4m ²	18.9sq

Listed details based on Barrine facade floorplan (illustrated)

ROBERTSON 217



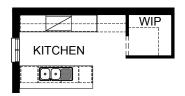






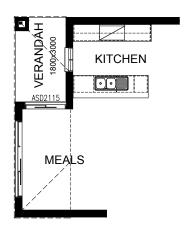
OPTION K1

Provide Kitchen option with additional 1no. MW provision with pot drawer below, 1no. laminated open shelf to refrigerator space in lieu of standard.



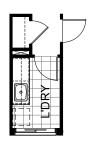
OPTION EP1

Provide Verandah option with 1no. 470mm x 470mm brick pier. Increases area by 5.40m². Provide 1No. 21-15 ASD to Meals.



OPTION LD1

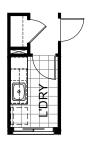
Provide Laundry option by reducing part of Linen and Passage and increasing Laundry length by 200mm. Provide additional inset laminated trough, 2no. 800mm base cupboards, 2no. 800mm overhead cupboards and additional tiled splash back and bench top to suit.



OPTION LD2

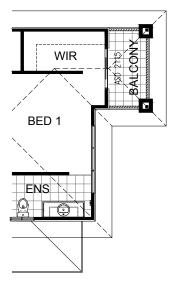
Provide Laundry option by reducing part of Linen and Passage and increasing Laundry length by 200mm.

Provide additional inset laminated trough, 1no. 400mm broom cupboard, 1no. 400 base cupboard, 1no. 800mm base cupboard, 1no. 800mm overhead cupboard 1no. 800mm overhead cupboard and additional tiled splash back and bench top to suit.



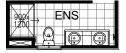
OPTION EP2 - BARRINE FACADE

Provide Balcony Option.
Provide 2110mm x 1450mm Aluminium Sliding Door, ceramic tiled floor and timber framed wall balustrade with painted 'Scyon stria' weatherboard cladding.
Provide 2no. 90mm x 90mm painted posts & extend roof line over balcony.



OPTION ENS1

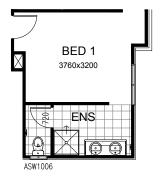
Provide Ensuite option with additional 1no. 1200mm x 900mm tiled shower base in lieu of standard 1no. 900mm x 900mm tiled shower base and additional bowl to 1582mm vanity unit.



OPTION ENS2

Provide Ensuite option by reducing part of Bed 1 and increasing Ensuite length by 300mm. Provide additional bowl to 1482mm vanity unit.

Relocate shower to create enclosed WC. Provide 1027mm by 610mm aluminium sliding window to WC and 1no. 720mm flush panel hinged door.

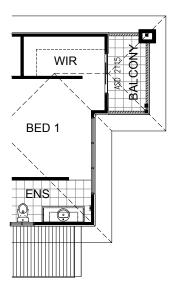


OPTION EP3 - MACKAY FACADE

Provide Balcony Option.

Provide 2110mm x 1450mm Aluminium Sliding Door, ceramic tiled floor and timber framed wall balustrade with painted finish cement sheet 'Axon' cladding.

Provide 1no. 90mm x 90mm & 2no. 115mm x 115mm painted timber posts & extend roof line over balcony.



OPTION EP4 - CORELLA FACADE

Provide Balcony Option.
Provide 2110mm x 1450mm Aluminium Sliding Door, ceramic tiled floor and timber framed wall balustrade with rendered fc 'harditex'.
Provide 2no. 90mm x 90mm painted posts & extend roof line over balcony.

