28.0m 18.0m

Total squares 25.9sq

△4

__2





FLOORPLAN OPTIONS

All available ready-to-go floorplan options for this design can be viewed on the following pages, or visit www.burbank.com.au.

Facades available:	
Drysdale, Arkley, Haring	
Dowd, Nolan	
Overall home width	26.63m
Overall home length	10.79m

Residence	194.5m ²	20.9sq
Garage	37.5m ²	4.0sq
Verandah	2.6m ²	0.3sq
Porch	6.2m ²	0.7sq
Total	240.8m ²	25.9sq

Listed details based on Drysdale façade floorplan (illustrated)

28.0m 18.0m

FLOORPLAN OPTIONS

△4

___2





Option K-1

Provide kitchen upgrade with 1no. open shelf above refridgerator space

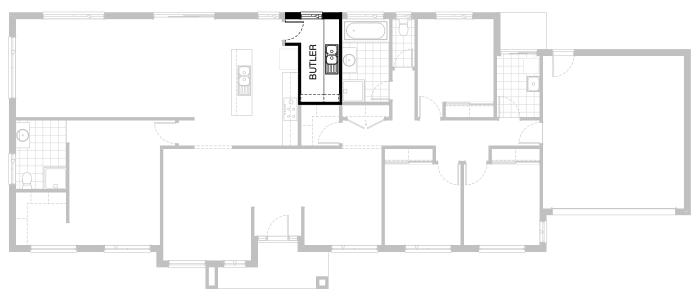
28.0m 18.0m

FLOORPLAN OPTIONS

△4







Option K-2

Provide Butlers Option in lieu of standard WIP with additional 3no. 900mm base cupboards, 1no. 150mm base cupboard, double bowl sink and 5no. laminated wall to wall shelves with additional tilled splash back and bench top to suit in lieu of standard.

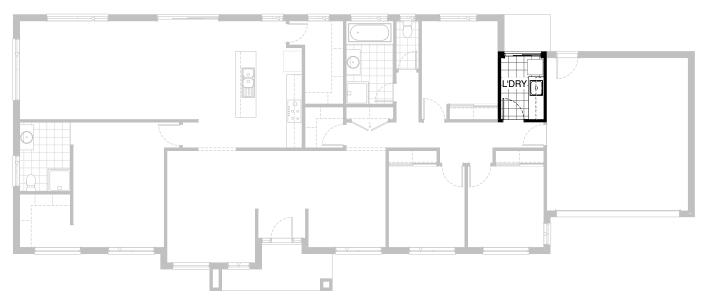
28.0m 18.0m

FLOORPLAN OPTIONS

△4







Option LD-1

Provide Laundry upgrade with laminated insert trough, 2no. 800mm base cupboards and 2no. 800mm overhead cupboards with additional tiled splash back and bench top to suit.

28.0m 18.0m

FLOORPLAN OPTIONS

△4







Option ENS-1

Provide Ensuite upgrade with 900mm x 1200m tiled shower base, 1no. 1582mm wide vanity basin in lieu of standard and 1no. 820 flush panel hinged door to suit.

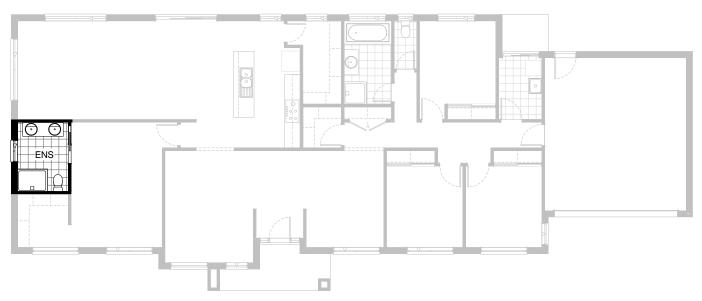
28.0m 18.0m

FLOORPLAN OPTIONS

△4

₽2





Option ENS-2

Provide Ensuite upgrade with 1no. 900mm x 1200m polymarble shower base, 1no. 1782mm wide vanity unit with 2no. basins in lieu of standard and 1no. 720 cavity sliding door to suit. Provide 1200mm x 850mm aluminium sliding window in lieu of 1200mm x 1210mm aluminium sliding window

28.0m 18.0m

FLOORPLAN OPTIONS

△4

∂2





Option IP1-1

Provide Real Flame Inspire 900 gas fireplace, 400mm off floor level in a 1400mm x 420mm boxed out plaster wall with a 4 sided black fascia to Family/Meals room rear wall.

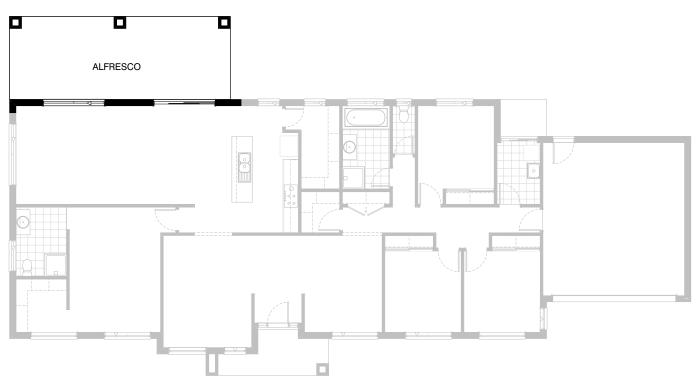
28.0m 18.0m

FLOORPLAN OPTIONS

△4

___2





Option EP1-1

Provide Alfresco to rear of Family/Meals with tiled hip roof, structural concrete floor, light point and 3no. 470mm x 470mm brick piers. Increases area by 27.96m². Increase length by 3240mm.

28.0m 18.0m

FLOORPLAN OPTIONS

△4

∂2





Option G-1

Provide extension to Garage to create additional Storage area. Increases area by 4.53m². Increases width by 840mm.

28.0m 18.0m

FLOORPLAN OPTIONS

△4

___2





Option G-2

Provide extension to Garage to create additional Storage area. Increases area by 13.51m². Increases width by 2400mm.

28.0m 18.0m

FLOORPLAN OPTIONS

△4

___2





Option G-3Provide triple car Garage including additional garage door as per colour selection. Increases area by 23.69m². Increases width by 3600mm.