

4 + study







GROUND FLOOR

FIRST FLOOR

Facades available:		Residence	338.9m²	36.5sq
Kingston, Metro, Nouveau		Garage	37.2m ²	4.0sq
Traditional, Urban	Traditional, Urban		4.7m ²	0.5sq
Overall home width	10.97m	Alfresco	12.9m ²	1.4sq
Overall home length	21.47m	Total	393.9m ²	42.4sq
	Kingston, Metro, Nouvea Traditional, Urban Overall home width	Kingston, Metro, NouveauTraditional, UrbanOverall home width10.97m	Kingston, Metro, NouveauGarageTraditional, UrbanPorchOverall home width10.97m	Kingston, Metro, NouveauGarage37.2m²Traditional, UrbanPorch4.7m²Overall home width10.97mAlfresco12.9m²

Listed details based on Traditional facade floorplan (illustrated)

*Copyright conditions. All photos and illustrations are representative only. Floor plans and specifications may be varied by Burbank without notice, the dimensions are diagrammatic only and a Building Contract with final drawings will display correct dimensions and detail. All designs are the property of Burbank and must not be used, reproduced, copied or varied, wholly or in part without written permission from an authorised Burbank representative. Copyright Burbank Australia (QLD) Pty Ltd. ABN 77 103 014 615. QBCC 1046544.

Call 13 BURBANK Visit burbank.com.au



PHOENIX **393**

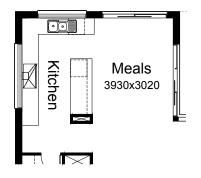


OPTION K1

Provide 'L' shaped Kitchen Option with additional 1no. 450mm base cupboard, 2no. 900mm base cupboards, 2no. 800mm base cupboards, 1no. 900x900 corner base cupboard, 1no. 900mm under bench oven with 900mm hotplate and canopy range hood over, 1no. laminated DW provision, 1no. 300mm base cupboard, 1no. laminated MW provision with pot drawer below, 1no. 450mm drawers, 1no. 514x1810 aluminium fixed windows. Relocate existing 514mm x 2410mm fixed window to Kitchen by 120mm to suit and provide additional 1no. 2110mm x 2410mm aluminium sliding door to Meals in lieu of standard 2110mm x 3575mm aluminium bi-parting sliding door with additional tiled splash back and bench top to suit.

OPTION K2

Provide 'U' shaped Kitchen with additional 1no. 514x1810 aluminium fixed window, 1no. 450mm drawers, 1no. laminated MW provision with pot drawer below, 1no. laminated DW provision, 1no. 800mm blind base carcass with 1no. 350mm door, 3no. 900mm base cupboards, 1no. 900mm x 900mm corner base carcass, 1no. 800mm base cupboard, 1no. 450mm base cupboard, 1no. 900mm canopy rangehood with 1no. 900mm hotplate and 1no. 900mm underbench oven below with additional tiled splashback and benchtop to suit.



Meals

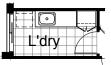
3930x3020

00

Kitchei

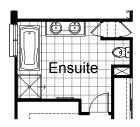
OPTION LD1

Provide Laundry Option by deleting site built plaster lined Linen cupboard with 1no. 820mm hinged door and extend Laundry width by relocating Laundry flush panel hinged door and provide additional 1no. 700mm laminated Linen cupboard with 2no. 350mm doors, 1no. 700mm base cupboard and 1no. 800mm base cupboard with additional tiled splash back and bench top to suit.



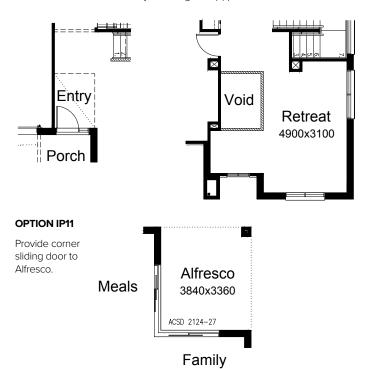
OPTION ENS1

Provide Ensuite Option with additional double basin to vanity unit, 1no. 1675mm bath with tiled hob and 1no. 900mm x 900mm tiled shower base in lieu of standard 1200mmx 900 tiled shower base to suit and 1no. 1200mm x 1200mm aluminium sliding window in lieu of standard.



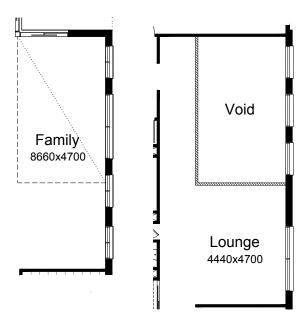
OPTION IP1

Provide Void area above Entry including 1020(h) plaster wall balustrade to Retreat.



OPTION IP2

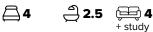
Provide Void area above Family including 1020(h) plaster wall balustrade to Lounge, 3no. 2057mm x 1210mm aluminium fixed windows to Void in lieu of standard.



*Copyright conditions. All photos and illustrations are representative only. Floor plans and specifications may be varied by Burbank without notice, the dimensions are diagrammatic only and a Building Contract with final drawings will display correct dimensions and detail. All designs are the property of Burbank and must not be used, reproduced, copied or varied, wholly or in part without written permission from an authorised Burbank representative. Copyright Burbank Australia (QLD) Pty Ltd. ABN 77 103 014 615. QBCC 1046544. Call 13 BURBANK Visit burbank.com.au




PHOENIX 393





OPTION IP3

Provide Guest Bedroom Option in lieu of standard Theatre with relocation of WIL and void and reducing Family length by 1780mm to suit. Provide additional 1no. 820mm flush panel hinged door to Guest Bedroom, 1no. 1027mm x 2410mm aluminium sliding window in lieu of standard, additional WIR with 1no. hanging rail and shelf,additinal Ensuite with 1no. 720mm flush panel hinged door, 1no. wall to wall tiled shower base, 1no. WC. 1no. toilet roll holder and 1no. towel rail to suit.



OPTION IP4

OPTION IP5

respective Linen Cupboards.

Provide alternative layout to accommodate rear Balcony Option.

*Copyright conditions. All photos and illustrations are representative only. Floor plans and specifications may be varied by Burbank without notice, the dimensions are diagrammatic only and a Building Contract with final drawings will display correct dimensions and detail. All designs are the property of Burbank and must not be used, reproduced, copied or varied, wholly or in part without written permission from an authorised Burbank representative. Copyright Burbank Australia (QLD) Pty Ltd. ABN 77 103 014 615. QBCC 1046544.

Call 13 BURBANK Visit burbank.com.au

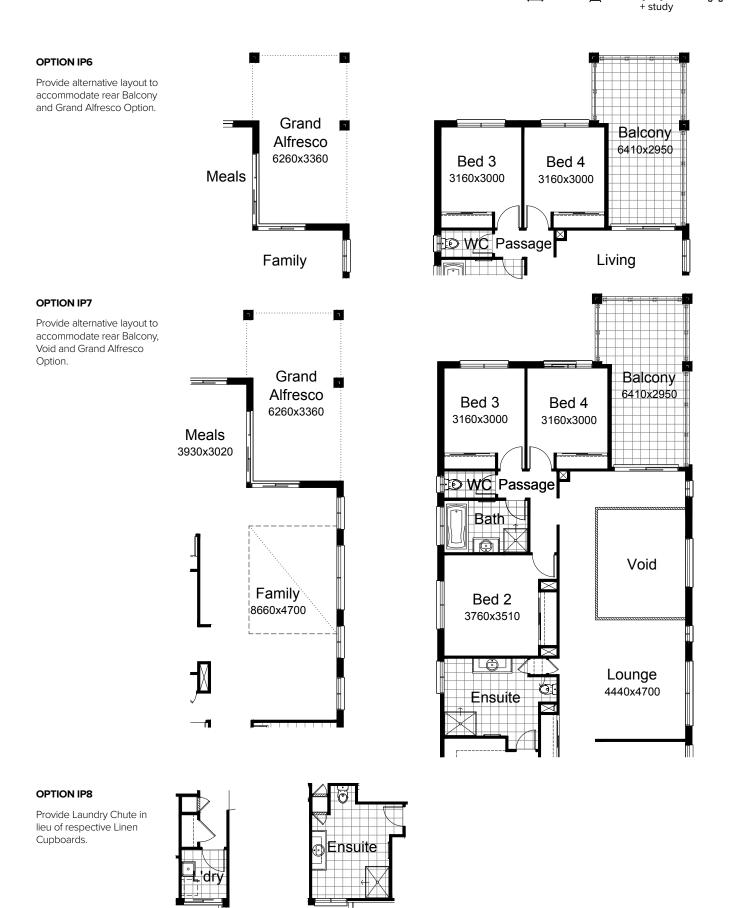


Fits min lot width**12.5m**Fits min lot depth**28.0m**

₩4

🛱 - 🗍 2.5

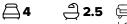
- 2



PHOENIX 393

*Copyright conditions. All photos and illustrations are representative only. Floor plans and specifications may be varied by Burbank without notice, the dimensions are diagrammatic only and a Building Contract with final drawings will display correct dimensions and detail. All designs are the property of Burbank and must not be used, reproduced, copied or varied, wholly or in part without written permission from an authorised Burbank representative. Copyright Burbank Australia (QLD) Pty Ltd. ABN 77 103 014 615. QBCC 1046544.

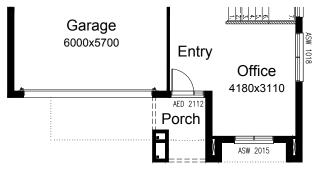






OPTION EP1

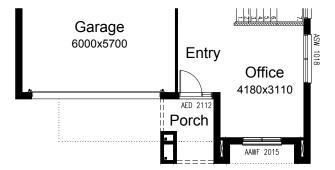
Provide Balcony Option to Bed 1 and Retreat. Traditional facade.



PHOENIX 393

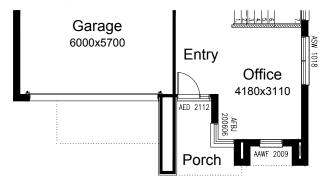
OPTION EP2

Provide Balcony Option to Bed 1 and Retreat. Nouveau facade.



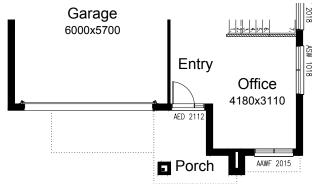
OPTION EP3

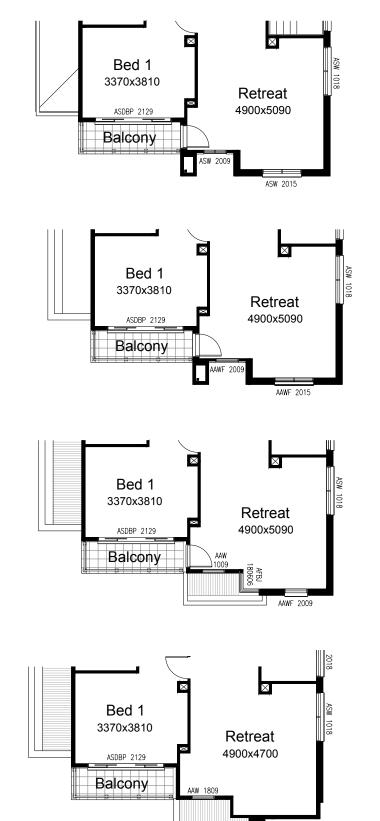
Provide Balcony Option to Bed 1 and Retreat. Urban facade.



OPTION EP4

Provide Balcony Option to Bed 1 and Retreat. Metro facade.





*Copyright conditions. All photos and illustrations are representative only. Floor plans and specifications may be varied by Burbank without notice, the dimensions are diagrammatic only and a Building Contract with final drawings will display correct dimensions and detail. All designs are the property of Burbank and must not be used, reproduced, copied or varied, wholly or in part without written permission from an authorised Burbank representative. Copyright Burbank Australia (QLD) Pty Ltd. ABN 77 103 014 615. QBCC 1046544.

Call 13 BURBANK Visit burbank.com.au



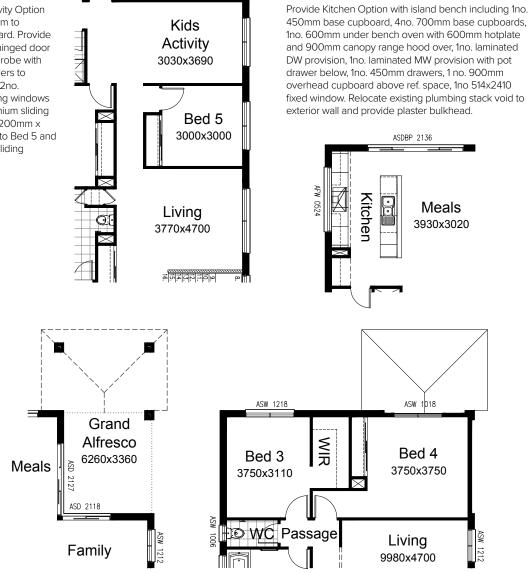
PHOENIX **393**

OPTION K3



OPTION IP9

Provide 5th Bedroom and Kids Activity Option by reducing Living length by 6210mm to 3770mm x 4700mm in lieu of standard. Provide additional 1no. 820mm flush panel hinged door to Bed 5, 1no. site built plaster lined robe with 1no. hanging rail/shelf, 2no. vinyl sliders to underside of plaster ceiling. Delete 2no. 1200mm x 1200mm aluminium sliding windows and 1no. 1200mm x 2400mm aluminium sliding window to Living and provide 1no. 1200mm x 1800mm aluminium sliding window to Bed 5 and 1no.1200mm x 1800mm aluminium sliding window to Kids Activity.

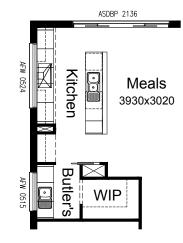


OPTION IP10

Provide alternative layout to accommodate Grand Alfresco Option with standard roof over.

OPTION K4

Provide Kitchen Option with island bench and Butler's Pantry including 1no. 450mm base cupboard, 4no. 700mm base cupboards, 1no. 600mm under bench oven with 600mm hotplate and 900mm canopy range hood over, 1no. laminated DW provision, 1no. laminated MW provision with pot drawer below, 1no. 450mm drawers, 1 no. 900mm overhead cupboard above ref. space, 1no 514x2410 fixed window and additional 1no. 514x1450 aluminium fixed window to Butler's. Relocate existing plumbing stack void to exterior wall and provide plaster bulkhead. Rearrange layout to WIP and remove existing Linen cupboard. Reduces Theatre by 260mm and relocate ASW 1524 window 120mm.



*Copyright conditions. All photos and illustrations are representative only. Floor plans and specifications may be varied by Burbank without notice, the dimensions are diagrammatic only and a Building Contract with final drawings will display correct dimensions and detail. All designs are the property of Burbank and must not be used, reproduced, copied or varied, wholly or in part without written permission from an authorised Burbank representative. Copyright Burbank Australia (QLD) Pty Ltd. ABN 77 103 014 615. QBCC 1046544.